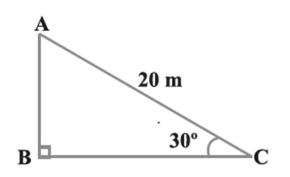


# 1

# **Applications of Trigonometry Exercise 1**

#### **Question 1**

A circus artist is climbing a 20 m long rope, which is tightly stretched and tied from the top of a vertical pole to the ground. Find the height of the pole, if the angle made by the rope with the ground level is 30° (see below figure).



#### Solution

Let AB be the vertical pole AC be 20 m long rope tied to point C. In  $\triangle ABC$ ,

sin 30° = Perpendicular/Base=AB/AC

 $\Rightarrow 1/2 = AB/20$ 

 $\Rightarrow AB = 20/2$ 

⇒ AB = 10

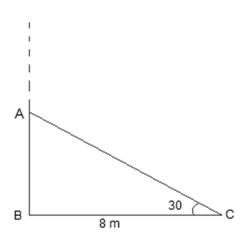
The height of the pole is 10 m.

#### **Question 2**

A tree breaks due to storm and the broken part bends so that the top of the tree touches the ground making an angle 30° with it. The distance between the foot of the tree to the point where the top touches the ground is 8 m. Find the height of the tree.



**Solution** Let us draw the situation below



Let AC be the broken part of the tree.

AB +AC is the tree height

In right ∆ABC,

cos 30° = Base/Hypotenuse =BC/AC ⇒  $\sqrt{3}/2 = 8/AC$ ⇒ AC = 16/ $\sqrt{3}$ Also, tan 30° = AB/BC ⇒ 1/ $\sqrt{3}$  = AB/8 ⇒ AB = 8/ $\sqrt{3}$ Total height of the tree = AB+AC = 16/ $\sqrt{3}$  + 8/ $\sqrt{3}$  = 24/ $\sqrt{3}$ 

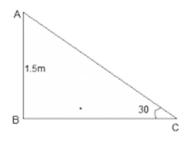
#### **Question 3**

A contractor plans to install two slides for the children to play in a park. For the children below the age of 5 years, she prefers to have a slide whose top is at a height of 1.5 m, and is inclined at an angle of 30° to the ground, whereas for elder children, she wants to have a steep slide at a height of 3 m, and inclined at an angle of 60° to the ground. What should be the length of the slide in each case?



#### Solution

Let us take small slide first

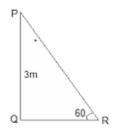




AB is the height and AC is the length of the slide

In right  $\triangle ABC$ , sin 30° = Perpendicular/hypotenuse=AB/AC  $\Rightarrow 1/2 = 1.5/AC$  $\Rightarrow AC = 3m$ 

Now take the case of elder children slide



PQ is the height PR is the length of slide In r  $\Delta$ PQR, sin 60° = Perpendicular/hypotenuse= PQ/PR  $\Rightarrow \sqrt{3}/2 = 3/PR$  $\Rightarrow PR = 2\sqrt{3} m$ Hence, length of the slides are 3 m and  $2\sqrt{3}$  m respectively.



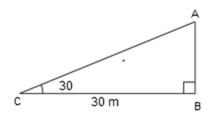


#### **Question 4**

The angle of elevation of the top of a tower from a point on the ground, which is 30 m away from the foot of the tower, is 30°. Find the height of the tower.

#### Solution:

The situation is depicted in the below figure



AB is height of the tower

BC =30 m (given)

In right ∆ABC,

tan 30° = Perpendicular/base=AB/BC

$$\Rightarrow 1/\sqrt{3} = AB/30$$

$$\Rightarrow AB = 10\sqrt{3}$$

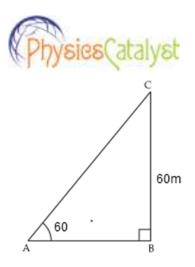
Thus, the height of the tower is  $10\sqrt{3}$  m.

#### **Question 5**

A kite is flying at a height of 60 m above the ground. The string attached to the kite is temporarily tied to a point on the ground. The inclination of the string with the ground is 60°. Find the length of the string, assuming that there is no slack in the string.

#### Solution:

The situation is depicted in the below figure



Let BC be the height of the kite from the ground,

AC be the inclined length of the string from the ground and A is the point where string of the kite is tied.

In  $\triangle ABC$ , sin 60° =Perpendicular/base= BC/AC  $\Rightarrow \sqrt{3}/2 = 60/AC$  $\Rightarrow AC = 40\sqrt{3}$  m Thus, the length of the string from the ground is  $40\sqrt{3}$  m.

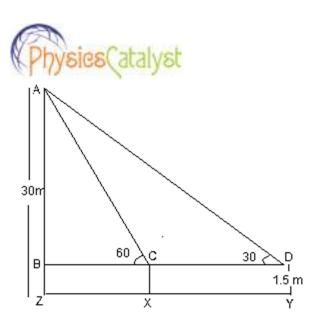
# Question 6

A 1.5 m tall boy is standing at some distance from a 30 m tall building. The angle of elevation from his eyes to the top of the building increases from 30° to 60° as he walks towards the building. Find the distance he walked towards the building

### Solution:

The situation is depicted in the below figure

5





DY=1.5m

Let the boy initially standing at point Y with inclination  $30^{\circ}$  and then he approaches the building to the point X with inclination  $60^{\circ}$ .

so XY is the distance he walked towards the building. Height of the building = AZ=30 m

also, XY = CD. AB = AZ - BZ = (30 - 1.5) = 28.5 mIn right  $\triangle ABD$ , tan 30° = AB/BD  $\Rightarrow 1/\sqrt{3} = 28.5/BD$   $\Rightarrow BD = 28.5\sqrt{3} \text{ m}$ also, In right  $\triangle ABC$ , tan 60° = AB/BC  $\Rightarrow \sqrt{3} = 28.5/BC$   $\Rightarrow BC = 28.5/\sqrt{3} = 28.5\sqrt{3}/3 \text{ m}$   $\therefore XY = CD = BD - BC = (28.5\sqrt{3} - 28.5\sqrt{3}/3) = 28.5\sqrt{3}(1-1/3) = 28.5\sqrt{3} \times 2/3 = 57/\sqrt{3} \text{ m}.$ Thus, the distance boy walked towards the building is  $57/\sqrt{3} \text{ m}.$ 

This material is created by <u>http://physicscatalyst.com/</u> and is for your personal and non-commercial use only.


5



#### **Question 7**

From a point on the ground, the angles of elevation of the bottom and the top of a transmission tower fixed at the top of a 20 m high building are 45° and 60° respectively. Find the height of the tower.

#### Solution







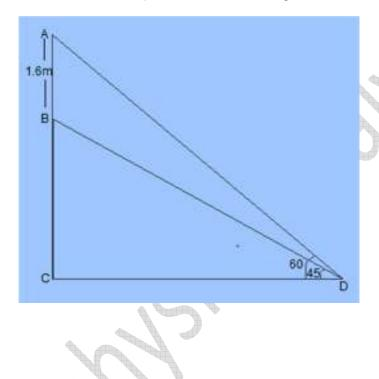
## ⇒ AC = $20\sqrt{3}$ m Height of transmission tower = AB = AC - BC = $(20\sqrt{3} - 20)$ m = $20(\sqrt{3} - 1)$ m.

#### **Question 8**

A statue, 1.6 m tall, stands on the top of a pedestal. From a point on the ground, the angle of elevation of the top of the statue is 60° and from the same point the angle of elevation of the top of the pedestal is 45°. Find the height of the pedestal.

#### Solution:

The situation is depicted in the below figure



Let AB be the height of statue.

D is the point on the ground from where the elevation is taken.

Height of pedestal = BC = AC - AB In right  $\triangle$ BCD, tan 45° = BC/CD  $\Rightarrow$  1 = BC/CD  $\Rightarrow$  BC = CD. also,

sics(atalyst

In right  $\triangle ACD$ , tan 60° = AC/CD  $\Rightarrow \sqrt{3} = AB+BC/CD$   $\Rightarrow \sqrt{3}CD = 1.6 \text{ m} + BC$   $\Rightarrow \sqrt{3}BC = 1.6 \text{ m} + BC$   $\Rightarrow \sqrt{3}BC - BC = 1.6 \text{ m}$   $\Rightarrow BC(\sqrt{3}-1) = 1.6 \text{ m}$   $\Rightarrow BC = 1.6/(\sqrt{3}-1) \text{ m}$   $\Rightarrow BC = 0.8(\sqrt{3}+1) \text{ m}$ Thus, the height of the pedestal is  $0.8(\sqrt{3}+1) \text{ m}$ .